# **AC C-Face Coupler Brakes - Nema 2 Housing**



### **C-Face Mounted Brake**

# AC C-FACE COUPLER BRAKES

### **Nema 2 Housing**

Factory Assembled and Tested Manual Release AC Power Off C-Face 56 C and 145TC

Aluminum Head Aluminum Cover

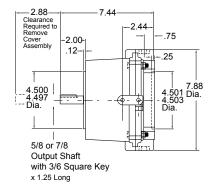
# M Series

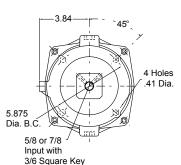
3 Ft-Lb 6 Ft-Lb 10 Ft-Lb

# Two External Lead Holes 1/2 NPT 3.94

.56 Deep on a

5.875 Dia. B.C.





Average Ship Wt = 12.5Lbs

### **Brake Part Numbers**

COIL VOLTAGE	56C - 5/8 BORE SHAFT AND HUB		
GOIL VOLIAGE	3 FT. LB. BRAKES	6 FT. LB. BRAKES	10 FT. LB. BRAKES
115/230, 60HZ	M51A0321	M52A0621	M52A0721
230/460, 60 HZ	M51A0324	M52A0624	M52A0724
287/575, 60 HZ	M51A0325	M52A0625	M52A0725
115/230, 50HZ	M51A0328	M52A0628	M52A0728
230/460, 50 HZ	M51A0329	M52A0629	M52A0729

COIL VOLTAGE	145TC - 7/8 BORE SHAFT AND HUB		
GOIL VOLIAGE	3 FT. LB. BRAKES	6 FT. LB. BRAKES	10 FT. LB. BRAKES
115/230, 60HZ	M51C0321	M52C0621	M52C0721
230/460, 60 HZ	M51C0324	M52C0624	M52C0724
287/575, 60 HZ	M51C0325	M52C0625	M52C0725
115/230, 50HZ	M51C0328	M52C0628	M52C0728
230/460, 50 HZ	M51C0329	M52C0629	M52C0729

### **Technical Data**

60 HZ BRAKE COILS SINGLE PHASE		50HZ	BRAKE COILS SINGLE F	PHASE	
VOLTAGE	CURRENT HOLDING AMPS	CURRENT INRUSH AMPS	VOLTAGE	CURRENT Holding Amps	CURRENT Inrush Amps
115/230	.50/.25	3.66/1.83	115/230	.45/.22	3.27/1.64
230/460	.28/.14	1.94/.97	230/460	.24/.12	1.76/.88
287/575	.22/.11	1.54/.77			

STATIC Torque Ft. lb.	NUMBER DISCS
3	1
6	2
10	2

Must be direct-coupled; mounted between motor and speed reducer. Not recommended for belted or other overhung load applications.

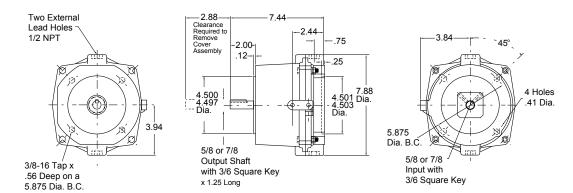
# DC C-Face Coupler Brakes - Nema 2 Housing



# **C-Face Mounted Brake**

## DC C-FACE COUPLER BRAKES

Nema 2 Housing	M Series
Factory Assembled and Tested Manual Release	3 Ft-Lb 6 Ft-Lb
DC Power Off	10 Ft-Lb
C-Face 56 C and 145TC Aluminum Head	
Aluminum Cover	



Average Ship Wt = 12.5Lbs

### **Brake Part Numbers**

COIL VOLTAGE	56C - 5/8 BORE SHAFT AND HUB		
COIL VOLIAGE	3 FT. LB. BRAKES 6 FT. LB. BRAKES 10 FT. LB. BRAKES		10 FT. LB. BRAKES
24 VDC	M51A032Y	M52A062Y	M53A072Y
90 VDC	M51A032X	M52A062X	M53A072X

COIL VOLTAGE	145TC - 7/8 BORE SHAFT AND HUB		
GUIL VULIAGE	3 FT. LB. BRAKES 6 FT. LB. BRAKES		10 FT. LB. BRAKES
24 VDC	M51C032Y	M52C062Y	M53C072Y
90 VDC	M51C032X	M52C062X	M53C072X

### **Technical Data**

DC BRAKE COILS			
VOLTAGE	CURRENT AMPS	RESISTANCE OHMS	
24 VDC	.91	26.4	
90 VDC	.25	365	

STATIC Torque FT. LB.	NUMBER DISCS
3 6	1 2
10	3

Must be direct-coupled; mounted between motor and speed reducer. Not recommended for belted or other overhung load applications.

P-7874-IDI 1/20 www.idicb.com 70