

FBA
Flywheel
Couplings

Guardian Couplings®

Altra Industrial Motion



## **FBA Flywheel Coupling**

The FBA (Flywheel–Blind Assembly) coupling is a torsionally soft engine drive that has dampening characteristics.

Flywheel flanges are available in SAE sizes 6–1/2 thru 14 from stock, with many metric options available.

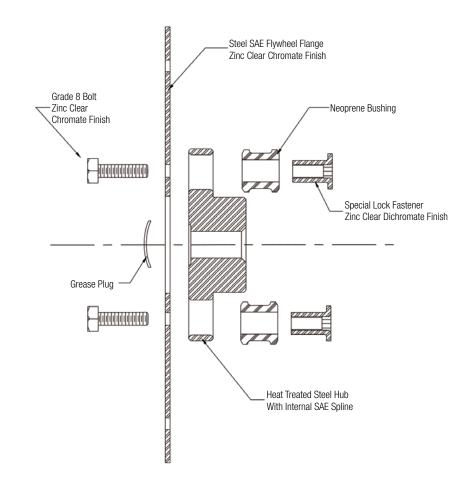
The FBA coupling is used worldwide in gas/diesel engine applications including; aerial lifts, skid steer loaders, excavators, and low mass compressors.

Withstands temperatures up to 212°F.



## TECHNICAL DATA

The FBA (flywheel-blind assembly) was designed in response to the demand for a torsionally soft drive system with "plug-in" capability. This flywheel coupling consists of a steel flywheel flange, splined steel hub, rubber vibration damper, and specially designed fasteners.



Coupling Assembly	Nominal Torque Rating*
SAE 6.5	1,950 in-lbs
SAE 7.5	1,950 in-lbs
SAE 8	3,655 in-lbs
SAE 10	4,640 in-lbs
SAE 11.5	7,500 in-lbs
SAE 14	12,190 in-lbs

<sup>\*</sup> All values are based on Guardian standard product offering. Please consult Guardian Industries for non-standard configurations.

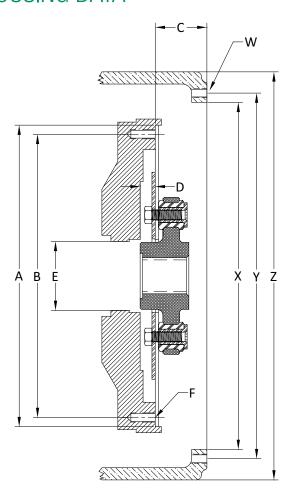
### **Misalignment Capability**

Angular = 1° Parallel = .015"

### Note

The end user is required to use a lithium-based grease on the pump spline and coupling at installation such as Shell Alvania CG or equivalent.

# SAE FLYWHEEL & HOUSING DATA



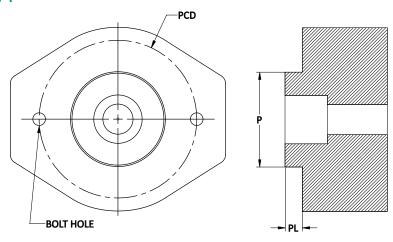
## **SAE Flywheel Standard Dimensions**

Flywheel	A	В	С	D	E		F
SAE No.	inch	inch	inch	inch	inch	No.	Size
6 1/2	8.500	7.875	1.190	0.500	2.047	6	5/16" - 8
7 1/2	9.500	8.750	1.190	0.500	2.047	8	5/16" - 18
8	10.375	9.625	2.440	0.500	2.441	6	3/8" - 16
10	12.375	11.625	2.120	0.620	2.834	8	3/8" - 16
11 1/2	13.875	13.125	1.560	1.120	2.834	8	3/8" - 16
14	18.375	17.250	1.000	1.120	3.149	8	1/2" - 13

## **SAE Housing Standard Dimensions**

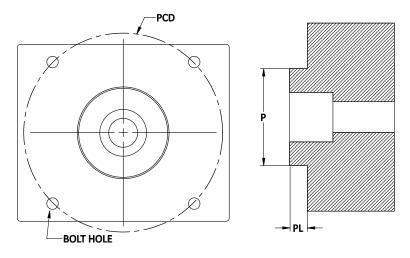
Flywheel	Х	Υ	Z	ı	F
SAE No.	inch	inch	inch	No.	Size
6	10.500	11.250	12.120	8	3/8" - 16
5	12.375	13.125	14.000	8	3/8" - 16
4	14.250	15.000	15.880	12	3/8" - 16
3	16.125	16.875	17.750	12	3/8" - 16
2	17.625	18.375	19.250	12	3/8" - 16
1	20.125	20.875	21.750	12	7/16" - 14

## SAE PUMP DATA



## **SAE 2-Bolt Mounting Flange**

Mounting	Pilot Dimensions	Flange Dimensions		Pilot Length	Bolts	
Flange SAE	P	PCD	Bolt Hole	PL		
AA	2.000	3.250	0.406	0.250	5/16-18	
А	3.250	4.187	0.438	0.250	3/8-16	
В	4.000	5.750	0.562	0.375	1/2-3	
С	5.000	7.125	0.687	0.500	5/8-11	
D	6.000	9.000	0.812	0.500	3/4-10	
Е	6.500	12.500	1.062	0.625	1-8	
F	7.000	13.781	1.062	0.625	1-8	

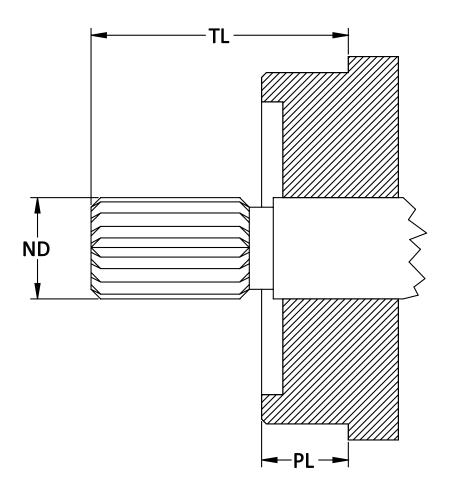


## **SAE 4-Bolt Mounting Flange**

Mounting	Mounting Pilot Dimensions		imensions	Pilot Length	Bolts	
Flange SAE	P	PCD	Bolt Hole	PL		
AA (4F17)	1.781	2.838	0.325	0.250	5/16-18	
А	3.250	4.125	0.438	0.250	3/8-16	
В	4.000	5.000	0.562	0.375	1/2-13	
С	5.000	6.375	0.562	0.500	1/2-13	
D	6.000	9.000	0.812	0.500	3/4-10	
Е	6.500	12.500	0.812	0.625	3/4-10	
F	7.000	13.781	1.062	0.625	1-8	

www.guardiancouplings.com P-7718-GC 1/19

## SAE PUMP DATA



## **SAE Involute Splined Pump Shafts**

SAE	# of Teeth	Pitch Dia.	Pressure Angle	Major Dia. ND	Minor Dia.	Nominal Dia.	TL
AA	9	20/40	30°	0.625	0.509	1/2	1.062
А	9	16/32	30°	0.625	0.509	5/8	1.250
AH	11	16/32	30°	0.750	0.631	3/4	1.250
В	13	16/32	30°	0.875	0.754	7/8	1.625
BB	15	16/32	30°	1.000	0.877	1	1.812
С	14	12/24	30°	1.250	1.087	1 1/4	2.187
CS	21	16/32	30°	1.380	1.250	1 3/8	2.187
CC	17	12/24	30°	1.500	1.334	1 1/2	2.437
D & E	13	8/16	30°	1.750	1.506	1 3/4	2.937
F	15	8/16	30°	2.000	1.753	2	3.437

### Guardian Couplings | FBA Flywheel Couplings



## **COMPLIMENTARY GUARDIAN PRODUCTS:**

FOR MOUNTING DRIVEN COMPONENTS



### **Pump Plates**

- Manufactured from steel
- SAE Sizes 1 thru 6 from stock
- Plain and zinc finish from stock
- E-Coat, black oxide & powder coat available upon request



### **Engine Housings**

- Manufactured from aluminum & cast iron
- Fits a variety of non-standard SAE option engines
- E-Coat & powder coat available for cast iron designs

See Engine Housing and Pump Mounting Plate literature for complete listings.

www.guardiancouplings.com P-7718-GC 1/19



## **OTHER GUARDIAN PRODUCTS:**



### **FL Flywheel Couplings**

- Torsionally stiff
- Reinforced nylon flange
- Steel Hub
- No lubrication
- Accepts splines & straight bores/keyways shafts



### **Delta Flywheel Couplings**

- Torsionally soft for vibration dampening
- Reinforced nylon flange
- Accepts splines & straight bores/keyways shafts
- No clamping required
- Lubrication required



### **FH Flywheel Couplings**

- Fail-safe couplings
- Torsionally soft for vibration dampening
- Cast iron hubs/flanges
- Variable durometer elements
- Accepts splines & straight bores/keyways shafts



### **NV Flywheel Couplings**

- Torsionally soft for vibration dampening
- Rubber "fuse" link
- Accepts spline shafts
- No lubrication required
- No clamping required

### **Guardian Couplings Facilities**

#### **North America**

300 Indiana Highway 212 Michigan City, IN 46360 219-874-5248

Engineered Flywheel Couplings, Engine Housings and Pump Mounts, Flexible Shaft Couplings

#### Europe

**United Kingdom** 

Merchant Drive, Hertford Hertfordshire SG13 7BL - England +44(0)1992 501900

Engineered Flywheel Couplings, Engine Housings and Pump Mounts, Flexible Shaft Couplings

### The Brands of Altra Motion

#### Couplings

Ameridrives www.ameridrives.com

**Bibby Turboflex** 

www.bibbyturboflex.com

**Guardian Couplings** www.guardiancouplings.com

Huco

www.huco.com

**Lamiflex Couplings** 

Stromag

www.stromag.com

TB Wood's www.tbwoods.com

**Linear Systems** 

Thomson

www.thomsonlinear.com

Warner Linear

www.warnerlinear.com

**Geared Cam Limit Switches** 

Stromag

www.stromag.com

### **Engineered Bearing Assemblies**

www.kilianbearings.com

### **Electric Clutches & Brakes**

Matrix

www.matrix-international.com

Stromag

www.stromag.com

Warner Electric

www.warnerelectric.com

Deltran

www.thomsonlinear.com

#### **Belted Drives**

TB Wood's www.tbwoods.com **Heavy Duty Clutches & Brakes** 

Twiflex www.twiflex.com

Stromag

www.stromag.com

**Svendborg Brakes** 

www.svendborg-brakes.com

Wichita Clutch

www.wichitaclutch.com

#### **Gearing & Specialty Components**

**Bauer Gear Motor** 

www.bauergears.com

**Boston Gear** www.bostongear.com

Delevan

www.delevan.com

**Delroyd Worm Gear** 

www.delroyd.com

**Nuttall Gear** www.nuttallgear.com

### **Engine Braking Systems**

Jacobs Vehicle Systems www.jacobsvehiclesystems.com

#### **Precision Motors, Drives & Controls**

Kollmorgen

www.kollmorgen.com

#### **Miniature Motors**

Portescap

www.portescap.com

### **Overrunning Clutches**

**Formsprag Clutch** www.formsprag.com

Marland Clutch

Stieber

www.stieberclutch.com

Neither the accuracy nor completeness of the information contained in this publication is guaranteed by the company and may be subject to change in its sole discretion. The operating and performance characteristics of these products may vary depending on the application, installation, operating conditions and environmental factors. The company's terms and conditions of sale can be viewed at http://www.altramotion.com/terms-and-conditions/sales-terms-and-conditions. These terms and conditions apply to any person who may buy, acquire or use a product referred to herein, including any person who buys from a licensed distributor of these branded products.

©2018 by Guardian Couplings LLC. All rights reserved. All trademarks in this publication are the sole and exclusive property of Guardian Couplings LLC or one of its affiliated companies.

