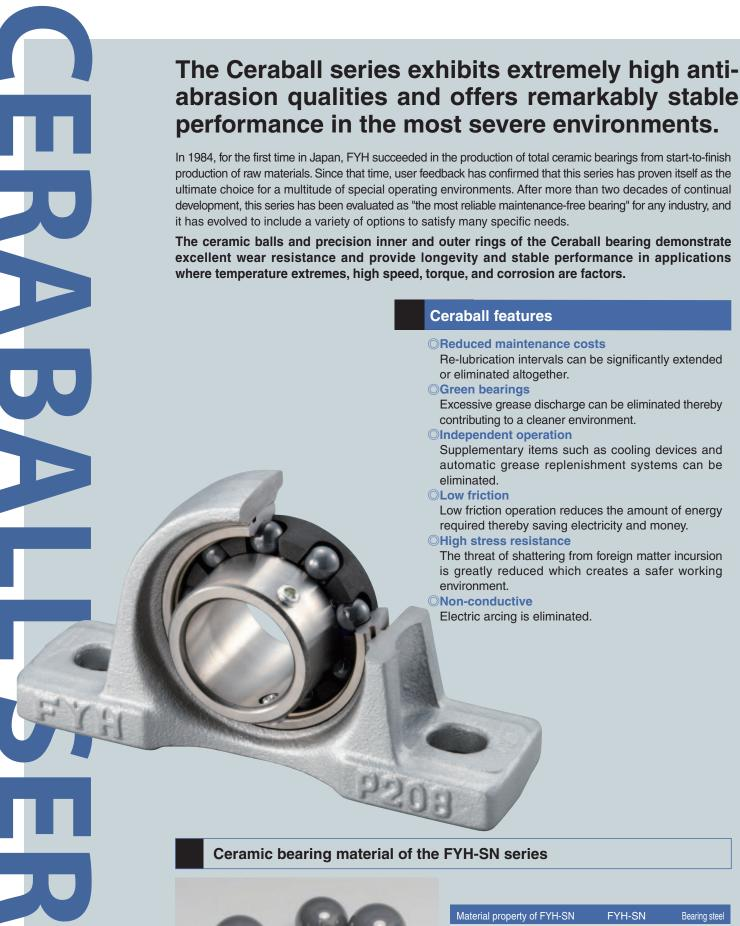


# **CERABALL SERIES**

**Hybrid Bearing Units for Special Environments** 



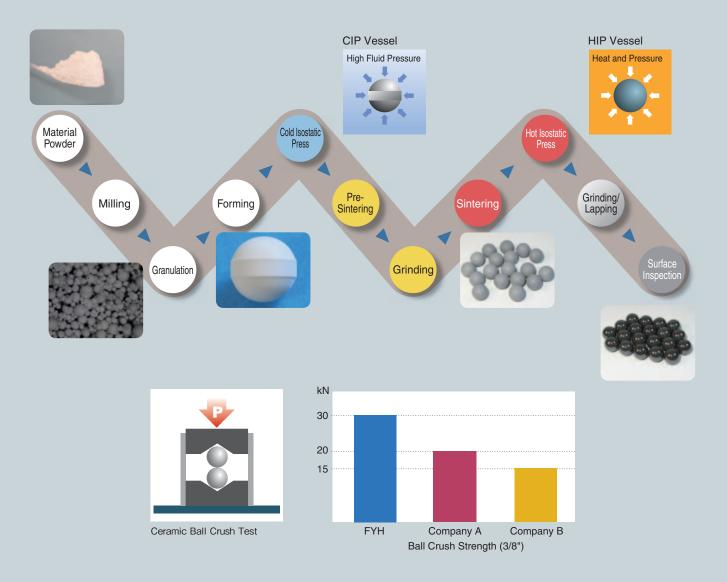




	Ма
	Hea
	De
	Ве
	На
-	YAI
	Coe
	Fra

Material property of FYH-SN	FYH-SN	Bearing steel
Heat resistance (temperature, °C)	800	180
Density (g/cm³)	3.2	7.8
Bending strength (MPa)	1200	≧2500
Hardness (Hv)	1400 or more	750
YANG's modulus of elasticity (GPa)	320	210
Coefficient of thermal expansion (x 10-6/ °C)	3.3	12.5
Fracture toughness (MPa·m <sup>1/2</sup> )	6.0 or more	18

#### FYH silicon nitride ball production process



FYH has established a superior production process from mixing ingredients to molding, sintering, and processing. Compared with silicon nitride balls produced by other manufacturers, we are proud of the overwhelming high strength of the Ceraball, and we can promise consistently high quality, better product performance, and longer life.

#### Maintenance cost reduction example on a heat-treatment furnace

#### **Heat treatment furnace**





The standard unit is re-lubricated with hightemperature grease every day and completely changed every six months.





The Ceraball unit operates for three years without re-lubrication.

### **Ceraball selection chart**















'1 type	Y2 type	Y3 type
I type	12 type	13 1466

0	perating	Type	Bearing		Specifications									
E	nvironment	Туре	Suffix Code	Inner/Outer Ring	Ball	Retainer	Lubricant Type							
	Max Operating Temperature 180° C (356° F)	Y1	D9K6Y1	High-carbon chromium bearing steel	FYH-SN Silicon nitride ceramic	Stainless steel or Steel Corrugated retainer	Grease fluorochemical							
High Temp	Max Operating Temperature 230° C (446° F)	Y2	D9K6S6Y2	Martensitic	FYH-SN	Stainless steel	Grease fluorochemical							
菫	Max Operating Temperature 260° C (500° F)	Y2	D9P4S6Y2	stainless steel	Silicon nitride ceramic	Corrugated retainer	Glease nuolocitennica:							
	Max Operating Temperature 450° C (842° F)	Y3	S6Y3	Martensitic stainless steel	FYH-SN Silicon nitride ceramic	Self-lubricating material								
Speed	Ambient Atmospheric Conditions	Ambient Atmospheric Y1 Conditions		High-carbon chromium bearing steel	FYH-SN Silicon nitride ceramic	Stainless steel or Steel Corrugated retainer	Grease for High speed							
High 8	High Temp 260° C (500° F)	h Temp		V2   D9K3 6S6C3V2		Martensitic stainless steel			Grease fluorochemical					
Vacuum	Normal to High-temp Conditions Max 200° C (392° F)	High-temp s Y2 D9K6S6\		Martensitic stainless steel	FYH-SN Silicon nitride ceramic	Stainless steel Corrugated retainer	Grease fluorochemical							
Vac	High-temp Max 400° C (752° F)	<b>Y</b> 3	S6Y3	Martensitic stainless steel	FYH-SN Silicon nitride ceramic	Self-lubricating material								
sion Resistance	Acid / alkali liquid or vapor atmosphere	<b>Y</b> 7	Y7	Precipitation hardening Stainless steel	FYH-SN Silicon nitride ceramic	Fluororesin or Stainless steel Corrugated retainer	-							
Corrosior	Water, pure water, high humidity	Y8	Y8	PEEK plastic	FYH-SN Silicon nitride ceramic	Fluororesin	-							
Clean	Normal temp - Mid temp	Y2	D9K6S6Y2	Martensitic stainless steel	FYH-SN Silicon nitride ceramic	Stainless steel Corrugated retainer	Grease fluorochemical							
Cle	High temp	<b>Y</b> 3	S6Y3	Martensitic stainless steel	FYH-SN Silicon nitride ceramic	Self-lubricating material								

<sup>\*</sup> If your application is not specified above or if you require different specifications, please use the attached form to detail your application and additional requests.

Dimensional data subject to change without notice. Please confirm all dimensions and specifications before ordering.







Part Number for Ordering

Bearing Units

Unit No. UCP206 H Bearing Suffix Code D9K6S6Y2

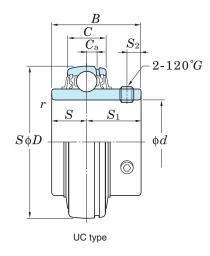
Deep Groove Ball Bearings Bearing No. +

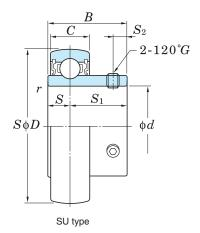
Bearing Suffix Code D9S6Y2

77 type	Y8 typ

Cool	Clinara	Haveine	Feature	Example Application	
Seal	Slinger	Housing		11	
Fluoroelastomer	Austenitic Stainless steel or Steel	Cast iron	Standard bearings operating in excessively high/low-temperature conditions, or in environments where liquids or gasses are present, require a great deal of maintenance and monitoring, and they are often subject to sudden failure. Ceraball bearings incorporating fluorinated grease (operating range: -60 to 260°C (-76 to 500°F)) allow for extended lubrication intervals and longer life.	Heat-resistant blower Spray granulating machine Press & rewinding light torque	
Fluoroelastomer	Austenitic Stainless steel	Cast iron (heat-resistant paint) or Stainless steel	When liquids or gasses are present in higher concentrations, standard bearings operating in temperatures above 180°C (356°F) can deteriorate from surface oxidation rather quickly. The Ceraball series can be incorporated into stainless steel bearings to prevent rapid corrosion. If the operating temperature exceeds 230°C (446°F) then seals are omitted and only slingers (Z-seal) are utilized.	Food equipment Wash-down Heat treatment furnace With a low reactor	
-	Austenitic Stainless steel	(fleat-resistant paint) or 1 (500°F). FYH has developed a solid self-lubricating lubricant which can operate in 1		Drying Furnace Glass Production Line	
Nitrile	Austenitic Stainless steel or Steel	Cast iron	High speed applications produce a great deal of centrifugal force which is further increased by standard steel balls. The specific gravity of the Ceraball is 3.2 which is less than half of a steel ball's specific gravity of 7.8. With about 40% of the load,	Heat-resistant blower	
Fluoroelastomer	Austenitic Stainless steel	Cast iron (heat-resistant paint) or Stainless steel	the effects of centrifugal force are reduced and the life of the Ceraball bearing is greatly extended.		
Fluoroelastomer	Austenitic Stainless steel	Cast iron (heat-resistant paint) or Stainless steel	When operating in a vacuum, base oils often evaporate from the grease and deterioration of the lubricant occurs. Because high-quality fluorinated grease is used, which is enclosed by fluorine seals within the ball path, this problem is eliminated. The Ceraball provides stable performance to 10 <sup>5</sup> Pa under normal atmospheric temperatures.	Vacuum Equipment	
-	Austenitic Stainless steel	Cast iron (heat-resistant paint) or Stainless steel	The self-lubricating solid lubrication system functions very well at a wide range of temperatures, and it is well-suited to vacuum-based machinery.	Sputtering system	
-	-	Stainless steel	For particularly strong solid, liquid, or vapor based acids and bases, FYH has adopted a separation hardened stainless steel for the inner and outer rings as well as the Y7 ceramic series that incorporates a special corrosion resistant ceramic ball originally developed by FYH.	Film / chemical production	
-	_	-	Where severe corrosion, metal abrasion, and rust are concerns, polyetheretherketone (PEEK) plastic inner and outer rings are employed as well as the Y8 ceramic series that incorporates a special corrosion resistant ceramic ball.  It is usually used in the condition of a very light load.	Silicon wafer production Ultrapure water	
Fluoroelastomer	Austenitic Stainless steel	Cast iron (heat-resistant paint) or Stainless steel	Special contaminate-free environments require clean-operating components. Because it needs less grease, the Ceraball can meet these requirements and, through a wide range of temperatures, it releases much less debris than conventional bearings.	IC manufacturing-related	
-	Austenitic Stainless steel	Cast iron (heat-resistant paint) or Stainless steel	High-temperature applications requiring solid graphite lubricant may discharge only a small amount of graphite.	equipment Food Equipment	

### Ceraball model number table





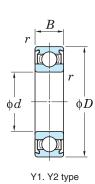
Bearing No.	Nominal bore diameter	Dimensions (mm)								F	Production	on Range	ę	
	d	D	C	B	S	$S_1$	r	$C_{\mathbf{a}}$	$S_2$	G	Y1	Y2	<b>Y3</b>	<b>Y7</b>
SU08	8	22	7	12	3.5	8.5	0.3	_	2.8	M3×0.35	0			
SU000	10	26	8	15	5	10	0.3	_	3	M3×0.35	$\bigcirc$	0		
SU001	12	28	8	15	5	10	0.3	-	3	M3×0.35	0	0		
UC201X	12	40	13	27.4	11.5	15.9	1	3	4	M5×0.5		0	0	
UC201	12	47	16	31	12.7	18.3	1	4	5	M6×0.75	0			
SU002	15	32	9	16.5	5.5	11	0.3	_	3.3	M4×0.5	0	0		
UC202X	15	40	13	27.4	11.5	15.9	1	3	4	M5×0.5		0	0	
UC202	15	47	16	31	12.7	18.3	1	4	5	M6×0.75	0			
SU003	17	35	10	17.5	6	11.5	0.3	_	3.3	M4×0.5	0	$\bigcirc$		
UC203X	17	40	13	27.4	11.5	15.9	1	3	4	M5×0.5		0	$\bigcirc$	
UC203	17	47	16	31	12.7	18.3	1	4	5	M6×0.75	0			
SU004	20	42	12	21	7	14	0.6	_	4	M5×0.5	0	$\bigcirc$		
UC204	20	47	16	31	12.7	18.3	1.5	4	5	M6×0.75	0	0	0	
SU005	25	47	12	22	7	15	0.6	_	4.5	M5×0.5	0	0		
UC205	25	52	17	34	14.3	19.7	1.5	3.5	5.5	M6×0.75	0	0	0	
SU006	30	55	13	24.5	7.5	17	1	-	5.5	M5×0.5	0	0		
UC206	30	62	19	38.1	15.9	22.2	1.5	4.5	6	M6×0.75	0	0	0	$\bigcirc$
UC207	35	72	20	42.9	17.5	25.4	2	4.5	6.5	M8×1	0	0	0	
UC208	40	80	21	49.2	19	30.2	2	4.5	8	M8×1	0	0	0	
UC209	45	85	22	49.2	19	30.2	2	5	8	M8×1	0	0	0	
UC210	50	90	24	51.6	19	32.6	2	6	9	M10×1.25	0	0	0	
UC211	55	100	25	55.6	22.2	33.4	2.5	5.5	9	M10×1.25	0	0	0	
UC212	60	110	27	65.1	25.4	39.7	2.5	6	10.5	M10×1.25	0	0	0	
UC213	65	120	28	65.1	25.4	39.7	2.5	6.5	12	M12×1.5	0			
UC214	70	125	30	74.6	30.2	44.4	2.5	6	12	M12×1.5	0			
UC215	75	130	32	77.8	33.3	44.5	2.5	7	12	M12×1.5	0			
UC216	80	140	33	82.6	33.3	49.3	3	7.5	14	M12×1.5	0			
UC217	85	150	35	85.7	34.1	51.6	3	7.5	14	M12×1.5	0			
UC218	90	160	38	96	39.7	56.3	3	8	15	M12×1.5	0			

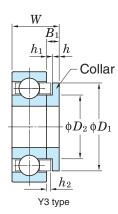
Stock model

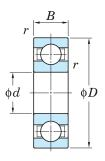
Refer to the latest FYH general catalog for mounting configurations and additional housing options.

Dimensional data subject to change without notice. Please confirm all dimensions and specifications before ordering.

# Ceraball model number table







Y7	, Y	8	ty	ре
Υ/	, Y	8	ty	ре

Bearing No.	Nominal bore diameter		Dimensions (mm)									Produ	uction F	Range	
	d	D	B	r	$h_2$	$D_1$	$D_2$	h	$B_1$	W	Y1	Y2	<b>Y3</b>	<b>Y</b> 7	Y8
608	8	22	7	0.3	1.18	17.7	12.1	3.0	4.6	11.6	*	0	0	*	*
6000	10	26	8	0.3	1.58	20.6	14.2	3.0	5.0	13.0	*	0	$\bigcirc$	*	0
6200	10	30	9	0.6	1.08	23.0	17.6	3.0	4.5	13.5	*	0	$\bigcirc$	*	*
6001	12	28	8	0.3	1.58	23.3	17.2	3.0	5.1	13.1	*	0	$\bigcirc$	*	$\bigcirc$
6201	12	32	10	0.6	1.18	25.5	18.5	3.0	4.7	14.7	*	0	0	*	*
6002	15	32	9	0.3	1.28	26.0	20.2	3.0	4.8	13.8	*	0	$\bigcirc$	*	$\bigcirc$
6202	15	35	11	0.6	0.68	28.5	21.7	3.0	4.2	15.2	*	0	$\bigcirc$	*	*
6003	17	35	10	0.3	0.78	29.0	23.5	3.0	4.3	14.3	*	0	$\bigcirc$	*	0
6203	17	40	12	0.6	1.07	32.6	24.9	3.0	4.6	16.6	*	0	$\bigcirc$	*	*
6004	20	42	12	0.6	0.98	34.8	27.6	3.0	4.5	16.5	*	0	$\bigcirc$	$\bigcirc$	$\bigcirc$
6204	20	47	14	1	0.37	39.0	29.5	3.0	3.9	17.9	*	0	$\bigcirc$	$\bigcirc$	*
6005	25	47	12	0.6	0.88	39.5	31.7	3.0	4.5	16.5	*	$\bigcirc$	$\bigcirc$	$\bigcirc$	$\bigcirc$
6205	25	52	15	1	0.37	43.6	34.0	3.0	4.0	19.0	*	0	$\bigcirc$	$\bigcirc$	*
6006	30	55	13	1	1.27	46.0	38.0	4.0	5.9	18.9	*	0	$\bigcirc$	$\bigcirc$	*
6206	30	62	16	1	0.96	52.0	40.7	4.0	5.6	21.6	*	0	$\bigcirc$	0	*
6007	35	62	14	1	1.67	53.2	44.0	4.0	6.3	20.3	*	0	$\bigcirc$	*	$\bigcirc$
6207	35	72	17	1.1	1.76	60.7	47.6	4.0	6.4	23.4	*	0	0	0	*
6008	40	68	15	1	1.27	58.8	49.2	4.0	5.9	20.9	*	$\bigcirc$	$\bigcirc$	*	*
6208	40	80	18	1.1	2.15	66.8	52.9	4.0	6.8	24.8	*	0	0	0	*
6009	45	75	16	1	1.57	64.5	54.5	4.0	6.3	22.3	*	0	$\bigcirc$		*
6209	45	85	19	1.1	2.55	71.0	56.5	4.0	7.3	26.3	*	0	$\bigcirc$		*
6010	50	80	16	1	1.27	58.8	49.2	4.0	5.9	21.9	*	0	$\bigcirc$		*
6210	50	90	20	1.1	2.15	66.8	52.9	4.0	6.8	26.8	*	0	0		*
6211	55	100	21	1.5	3.34	86.5	70.4	4.0	8.2	29.2	*	0	$\bigcirc$		
6212	60	110	22	1.5	6.64	95.0	77.7	4.0	11.5	33.5	*	*	*		

 $\bigcirc : Stock \ model \ \ * : Contact \ FYH \ for \ availability.$ 

Additional styles and sizes may be available including 6300, 6800, 6900, 600, 620, and thrust bearings. Contact FYH for availability. Dimensional data subject to change without notice. Please confirm all dimensions and specifications before ordering.

# **Ceraball Bearing Selection Sheet**



\*Please use this sheet for your information to fax or copy.

Your Company	TEL
Division	FAX
Your Name	E-MAIL

Bearing's size and spec		Qty
Applications (Circle one or more)	High Temp Corrosion High Speed Light Torque Vacuum Insulation Others ( )  Current Life of Bearings  Period of Lubrication	Remarks
Condition of Use	Revolutions rpm	Operational Temperature Range
Condition of ose	Load kgf	℃ ~ ℃
Atmospheres (Circle one or more)	water steam corrosive liquid corrosive gas others (	s dust

I	E١	<b>/</b>  -	ī	R	B	ΔΕ		JG	ш	NIT	<b>TS</b>	П	SA		N	C
ı				ш	17	= 1 B	111	νС	U		13	u	- N	۱. ۱		

285 Industrial Drive Wauconda, Illinois 60084, USA

TEL: 847-487-9111 FAX: 847-487-9222

E-mail: sales@fyhusa.com

# NIPPON PILLOW BLOCK CO., LTD. HEAD OFFICE/Main Plant

2306 Hirao Miharaku Sakai Osaka 587-0022 JAPAN

TEL: 072-361-3752 FAX: 072-361-4173

E-mail: info@fyhbearings.com exports@fyh.co.jp

Distributor

fyhbearings.com

Reproduction of this catalog without written consent is strictly prohibited

#### **Hybrid Bearing Units for Special Environments**

# **Ceraball Bearing Selection Sheet**



\*Please use this sheet for your information to fax or copy.

Your Company	TEL
Division	FAX
Your Name	E-MAIL

Bearing's size and spec		Qty
Applications (Circle one or more)	High Temp Corrosion High Speed Light Torque Vacuum Insulation Others ( )  Current Life of Bearings  Period of Lubrication	Remarks
Condition of Use	Revolutions	rpm Operational Temperature Range
	Load	kgf °C ∼ °C
Atmospheres (Circle one or more)	water steam corrosive liquid corrosi others ( )	ive gas dust

# NIPPON PILLOW BLOCK CO., LTD. HEAD OFFICE/Main Plant

2306 Hirao Miharaku Sakai Osaka 587-0022 JAPAN TEL: 072-361-3752 FAX: 072-361-4173

E-mail: info@fyhbearings.com exports@fyh.co.jp

Distributor

fyhbearings.com

Reproduction of this catalog without written consent is strictly prohibited